Life Book 2017 – Week 2 Taking Flight – Song of the Hummingbird

with \mathcal{T} amara \mathcal{K} aporte




SUPPLIES USED THIS SESSION


Please note, below are the supplies I used, but you can substitute the supplies if and where needed if you don't have what I've used.


- 1 Sheet of hotpressed watercolour paper (140lbs) (I used 16 x 14" but you can use 12 x 9" if you prefer)
- Graphite pencil (I like the graphgear 1000 by pentel 2b in lead, 0.9 width, but any graphite pencil will do.
- Watersoluble crayons (Caran D'ache Neocolor II) or any other water based paints
- Acrylics paint: fluid & heavy body
- Tombow or Aqua Markers
- Random collage materials of choice
- Gel Medium
- White Gesso & Brayer
- Glitter (optional)
- Washi Tape (optional)
- Scissors
- Optional Hummingbird template (see below)














Copyright Willowing Arts Ltd 2017